#### **LED CCT SELECTABLE MINI WALL PACK - WSD Series**

# Wattages: 15W,25W





The Wall Pack LED Lighting Series can be widely used for Indoor or Outdoor (Wet Location) Excellent for Museums, Art Galleries, Shopping Malls, Office Buildings, Walls and many other applications.













## Features:

- Lumileds LED, high luminous efficiency and long working life.
- High efficiency LED Driver, the wide range input voltage AC120-277V.
- $\bullet$  Die Cast aluminium cooling design,high quality and better cooling for LED Tj <  $85\,^\circ\!\mathrm{C}$  .
- Excellent Optics design, greatly improve the light utilization and evenness.
- The 1-10V Dimming type is continuous.

## **Packaging information:**

**❖WSD-WP015W27-345K**:

Carton Size:545mmX230mmX285mm 21.46"x9.06"x11.22" (12Pcs/CTN)

**❖**WSD-WP025W27-345K:

Carton Size:545mmX230mmX285mm 21.46"x9.06"x11.22" (12Pcs/CTN)

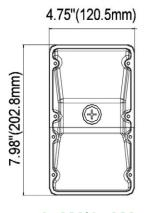
	SPECIFICATION					
ТҮРЕ	WSD-WP015W27-345K			WSD-WP025W27-345K		
WATTAGE	15W			25W		
ССТ	3000K	4000K	5000K	3000K	4000K	5000K
LUMEN	2130 lm	2246 <b>l</b> m	2218 lm	3423 lm	3656 lm	3571 lm
EFFICACY	> 150 lm/W					
CRI	> 70					
INPUT VOLTAGE	AC120-277V					
LIGHTING ANGLE	112.4°X105.3°					
FACTORY SETTINGS	4000K					
LED TYPE	2835					
PF	> 0.95					
DRIVER EFFICIENCY	> 89%					
PROTECTION LEVEL	WET					
LIFE TIME	> 50000 hours					
WARRANTY	5 year limited					

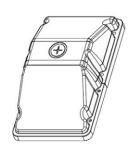
#### **LED CCT SELECTABLE MINI WALL PACK - WSD Series**

# Wattages: 15W,25W

## **DIMENSION:**







# **Specifications:**

Shell materials: Aluminum & PC. Net weight: 1.26 lbs

Finish: Dark Bronze(Standard)
Product Size:202.8mmX120.5mmX60mm

7.98"X4.75"X2.36"

# 15W/25W

## **Control Module:**

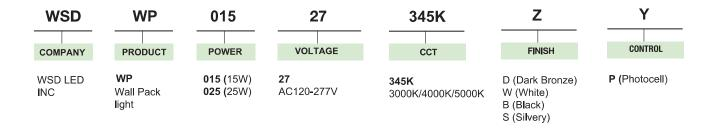
The LED Wall Pack light can adjust the color temperature of the whole lamp, which is convenient and fast. The color temperature can be selected according to the actual needs of customers.



#### **ORDERING INFORMATION:**

#### **EXAMPLE:**

WSD-WP015W27-345K-Z[D,W,B,S]-Y[Blank,P] / WSD-WP025W27-345K-Z[D,W,B,S]-Y[Blank,P]





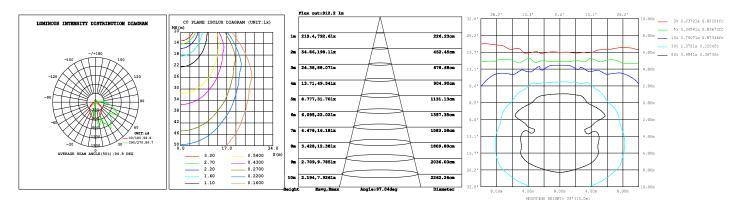
### **LED CCT SELECTABLE MINI WALL PACK - WSD Series**

# Wattages: 15W,25W

#### **PHOTOMETRICS:**

For complete IES files, please visit our website.

#### WSD-WP015W27-345K (3000K)



#### WSD-WP025W27-345K (3000K)

